# POLIFOR® 6000/V0-AF-EP - PP

# Description

Polypropylene, copolymer, V0, low smoke emission, without halogen and Antimony oxide

Physical properties	Value	Unit	Test Standard
Density	67.4	lb/ft <sup>3</sup>	ISO 1183
Melt flow rate, MFR	15	g/10min	ISO 1133
MFR temperature	446	°F	ISO 1133
MFR load	4.76	lb	ISO 1133
Molding shrinkage, parallel (flow)	1.3 - 1.7	%	ISO 294-4, 2577
Molding shrinkage, transverse normal	1.0 - 1.4	%	ISO 294-4, 2577
Mechanical properties	Value	Unit	Test Standard
Tensile stress at yield, 50mm/min	2900	psi	ISO 527-1, -2
Flexural modulus, 23°C	319000	psi	ISO 178
Flexural strength, 23°C	5370	psi	ISO 178
Charpy impact strength, 23°C	14.3	ft-lb/in <sup>2</sup>	ISO 179/1eU
Charpy notched impact strength, 23°C	0.761	ft-lb/in <sup>2</sup>	ISO 179/1eA
Izod impact notched, 23°C	1.05	ft-lb/in <sup>2</sup>	ISO 180/1A
Thermal properties	Value	Unit	Test Standard
Vicat softening temperature, 50 ° C/h 50N	172	°F	ISO 306
Limiting oxygen index (LOI)	28	%	ISO 4589-1/-2
Flammability @1.6mm nom. thickn.	V-0	class	UL 94
Flammability @3.2mm nom. thickn.	V-0	class	UL 94
Glow wire ignition temperature, 0.8 mm	1470	°F	IEC 60695-2-13
Glow wire flammability index, 0.8 mm	1760	°F	IEC 60695-2-12
Glow wire flammability index, 3.2 mm	1760	°F	IEC 60695-2-12

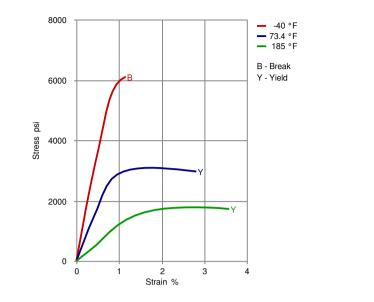
## Diagrams

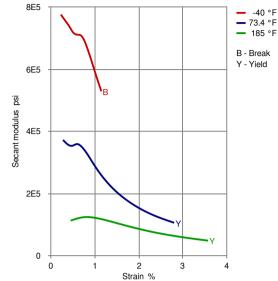




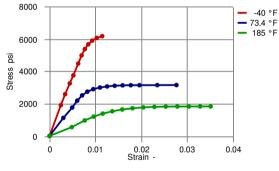
## Stress-strain

## Secant modulus-strain





**True Stress-strain** 



No yield at -40 °C 23 °C yield at 0.01775 strain, 21.608 stress 85 °C yield at 0.02791 strain, 12.546 stress

# Typical injection moulding processing conditions

Pre Drying	Value	Unit
Drying time	2 - 3	h
Drying temperature	176 - 212	°F
Temperature	Value	Unit
Zone1 temperature	356 - 392	°F
Zone2 temperature	374 - 410	°F
Zone3 temperature	392 - 428	°F
Melt temperature	392 - 428	°F
Mold temperature	86 - 140	°F





# POLIFOR® 6000/V0-AF-EP - PP

#### Other text information

#### Longer pre-drying times/storage

This product should be stored in a covered facility and kept away from moisture and heat.

Characteristics			
Special Characteristics	Flame retardant		
Processing	Injection molding		
Additives	Flame retarding agent		

#### **General Disclaimer**

NOTICE TO USERS: Values shown are based on testing of laboratory test specimens and represent data that fall within the standard range of properties for natural material. These values alone do not represent a sufficient basis for any part design and are not intended for use in establishing maximum, minimum, or ranges of values for specification purposes. Colorants or other additives may cause significant variations in data values. Properties of molded parts can be influenced by a wide variety of factors including, but not limited to, material selection, additives, part design, processing conditions and environmental exposure. Any determination of the suitability of a particular material and part design for any use contemplated by the users and the manner of such use is the sole responsibility of the users, who must assure themselves that the material as subsequently processed meets the needs of their particular product or use. To the best of our knowledge, the information contained in this publication is accurate; however, we do not assume any liability whatsoever for the accuracy and completeness of such information. The information contained in this publication should not be construed as a promise or guarantee of specific properties of our products. It is the sole responsibility of the users to investigate whether any existing patents are infringed by the use of the materials mentioned in this publication. Moreover, there is a need to reduce human exposure to many materials to the lowest practical limits in view of possible adverse effects. To the extent that any hazards may have been mentioned in this publication, we neither suggest nor guarantee that such hazards are the only ones that exist. We recommend that persons intending to rely on any recommendation or to use any equipment, processing technique or material mentioned in this publication should satisfy themselves that they can meet all applicable safety and health standards. We strongly recommend that users seek and adhere to the manufacturer's current instructions for handling each material they use, and entrust the handling of such material to adequately trained personnel only. Please call the telephone numbers listed for additional technical information. Call Customer Services for the appropriate Materials Safety Data Sheets (MSDS) before attempting to process our products. The products mentioned herein are not intended for use in medical or dental implants.

#### Trademark

© 2022 Celanese or its affiliates. All rights reserved. Celanese®, registered C-ball design and all other trademarks identified herein with ®, TM, SM, unless otherwise noted, are trademarks of Celanese or its affiliates. Fortron is a registered trademark of Fortron Industries LLC. KEPITAL is a registered trademark of Korea Engineering Plastics Company, Ltd.



